



PREVALENCE OF NON-COMMUNICABLE DISEASES AMONG GERIATRIC POPULATION IN AL- NASIRIYAH CITY 2015

Assist Professor Dr. Ali A. Saadoon Al-Ghuzi, Dr. Raheem Nayyef Naser

Abstract

Objectives: To assess the extent of NCDs among geriatric people in Al- Nasiriyah city together with an assessment of general health status and the health care services provided to this segment of the population.

Methodology: Analytical, cross-sectional study in form of household survey had been conducted in Al- Nasiriyah City, from 1 October 2015 to the end of August 2016. A multistage sampling involving 423 individuals aged ≥ 60 years as a representative sample.

Results: The overall prevalence of chronic NCDs was 89%. The top five chronic diseases were hypertension (67%), diabetes (31.2%), musculoskeletal diseases (15.4%), heart diseases (11.1%), and cataract (12.8%).

Keywords: Non-communicable diseases, Prevalence, Geriatric, Al- Nasiriyah.

Prevalence of mutimorbidity (patient with two or more chronic diseases) was 59%. The main geriatric symptoms were vision problems (77.8%), feeling sad or depressed (36.4%), hearing problems (31.7%), falls (30%), memory problems (22.9%), and urinary symptoms (11.1%).

Conclusion: The overall prevalence of chronic NCDs, mutimorbidity and geriatric problems among geriatric people of Al-Nasiriyah city was high, particularly cardiovascular diseases and diabetes alarming the need for actual and focused efforts in the field of prevention and improvement as well as strengthen the health care system particularly geriatric health care to reduce morbidity and to improve the healthy life years for elderly people.









Introduction:

Non-communicable diseases (NCDs) are slowly progressive, long duration chronic diseases that not transmitted from one person to another (1). They characterized by uncertain etiology, have multiple risk factors (RFs), rarely curable or resolve by itself (2). Some of these diseases are life-threatening conditions and may kill the patient immediately, while other conditions persist for a long period and require along life management with development of different types of complications, functional impairment, impaired quality of life and (3) Its main four types disability. cardiovascular diseases (CVD), cancers, chronic diseases of the respiratory system, and diabetes (1,4). The shared common behavioral RFs that increase the risk of development and death from NCDs include "Physical inactivity, poor unhealthy diets, alcohol consumption as well as tobacco exposure" (5), that can initiate a physiological change such elevated blood raised pressure, serum cholesterol, hyperglycemia, and overweight. The age, family history, gender and race represent the non-modifiable risk factors. (6) Other types of NCDs include oral

diseases, mental diseases such disease, digestive as dementia, chronic kidney diseases and major injuries such as transport injuries, intentional and violence (7) Although the most common causes of NCDs are genetic and or lifestyle factors, NCDs are largely preventable through an effective intervention and healthy lifestyles (8). Nobody is immune to these diseases, they affect both genders, all ethnic groups, and all ages but they are more prevalent in old ages, where ageing is a major risk factor for development of a wide range of chronic diseases (9) (10). For example, in the USA, about 92% of older population acquired at least one long-term condition and about 77% develop at least two chronic diseases (11). Nowadays NCDs are the principle cause of death and disability all over the world (12). Greater than 75% of total causes of death are attributed to NCDs globally (13) and about three-quarters of these deaths take place in "low and middle-income countries" The epidemic of NCDs is not (LMIC). affecting only the human health but also the socioeconomic status and therefore there was a global UN response (14). The first global epidemiological report confers that the





epidemic is already present and exceeds the capacities of LMIC. (15). the global demographic transition. nutritional transition epidemiological transition are referring to the change in the pattern of disease from infectious to chronic NCDs (16). And are the main causes of high NCD prevalence (17) and consider the three important historical transitions that occurred in the last century. Currently, NCDs in Iraq represent a major public health problem and contributed to the majority of the causes of deaths. In spite of limited information about the real prevalence of NCDs in Iraq, ministry of health demonstrated that the four major groups of NCDs were responsible for about 50% of total mortality and about 30% of these deaths occur below the age of 60. The major challenges regarding their prevention and control include the lack of the sustained availability of requirements that are essential for implementation the plans of prevention and control such as (therapeutic and diagnostic materials), lack of coordination between the private and public. Other challenges are the limited human and institutional resources (18) (16).

Many older people may develop multiple diseases referred to as (co-morbidity) which acts as major risk factor for frequent

hospitalization, increase treatment burden and death. (19). Geriatric syndromes mostly occur in elderly people and associated with poor outcomes Comprehensive geriatric assessment" CGA is an effective and powerful tool to provide suitable care and management for geriatric population (21). Generally, geriatric patients can be categorized into four categories depending on their functional and health status: Healthy individuals who have no or early chronic disease and functionally they are living independently, chronically ill patients including those geriatric patients who have one or more chronic diseases and more often need recurrent hospitalizations. Frail patients who have diminished physiological function of multiple organ systems and inability to withstand even minor illnesses and stresses, and dying patients who are expected to die within days or months (22). This study based on the household survey with direct interviewing to get an accurate opportunity in studying the extent and burden of chronic diseases in geriatric people and also to assess and evaluate the health status of older people and the benefit from the general health services provided to this population. the of segment

Objectives:





To assess the extent of NCDs among geriatric population, systematic, and common prominent geriatric problems, reviewing and lastly feeling of wellbeing assessments.

Subjects and method

1- Profile of study area:

The study was carried out in Al-Nasiriya city which is the capital of Thi-Qar governorate, which is the 4th most populated city in Iraq with an estimated population (1979561) in 2014. Gender distribution is 52% males and 48% females. Geographical distribution is 63% urban and 37% rural. People aged 60 years and more are (99140) which represent 5% of the total population. Life expectancy at age 60 years is 27.08 years while the life expectancy at birth is 72- 80 years (23). Al Nasiriya City population estimated in 2015 (582218 individuals) with male to female ratio 1:1 with geographical distribution of 58% urban and 42% rural (24).

2- The study population:

The study population includes only individuals aged 60 years and above,

males and females. The exclusion criteria included those who refused to participate and those who were absent at home after three consecutive visits. Age was estimated according to the individual identification card. Diagnosis of cases depends on the public health card or available documentations (medical reports, investigation, and current treatment).

3- The study design: The study is observational analytical cross sectional household survey. The period of study was 1 year started from 1st of October 2015 to the end of August 2016.

4- Sampling.and.sample.procedure:

A-Sample size: It was calculated according to the Dobson's formula (25)

N=
$$\{(1.96)^2 \times P (1-P)/d^2\} \times design effect (factor)$$
(1.8)

$$(1.96)^2 \times 0.89 \times 0.11$$

 $(0.04)^2$





Where: N= Sample size, P= Estimated prevalence rate from other studies which was (89%) (26), d= Maximum tolerated error, the value of 0.04 was chosen as an acceptable limit.

B-Sampling procedure:

Multistage method for sampling was performed, first stage 3 areas catchment areas were selected from the Alshamiah area (south) by simple random sampling from a list consisting of six areas and 6 areas catchment areas were selected from Aljazeera area (north) that contains thirteen areas. Second stage was a systematic random sampling conducted for the household visits. The residential quarters subdivided according to the streets and enumerated into odd and even numbers, so if starting with even number of street then the visit starts from the odd number of the house.

The study tools

The questionnaire: A special questionnaire revised by three experts in the field of community medicine and family medicine was planned to collect information. It consists of:

Sections 1: includes (name, age, sex, number of family members, previous occupation, current

occupation, marital status, socioeconomic status, education level.

Sections 2: designed for geriatric assessment (general health, daily activities, ask about the problems in geriatric such as problems of the vision, hearing, memory, feeling of sadness, bladder control, bowel control and falls (27).

Sections 3: record NCDs by searching for types and the number of chronic diseases, age of onset, family history, place of diagnosis, number of drugs and compliance in drug intake.

B-Anthropometric, Blood sugar and Blood pressure measurement: all these measurements had been obtained using standard methods of measurements.

5- Statistical analysis:

Statistical Package for Social Sciences (SPSS) version 23 had been used for data analysis, where Chi-square, Fishers Exact test had been used to test the qualitative relations and ANOVA and T test had been used to test the quantitative variables, all variables had been expressed in form of number and percentages, P value was of significance





at 0.05.

predominantly males (83.5% vs. 16.5%). The self-employment is more common in males than females (94.1% vs. 5.9%) while the majority of females (82%) were housewives. Regarding the socio-economic state, more than 2/3 of them (70.4%) reported moderate SES; while those with a higher level were represent only 15.6%. There was a high level of illiteracy, about one half of the population (49.6%) and significantly more common among females (64.8%).

Results:

Three hundred and four (304) households was yielding a total of four hundred twenty-three (423) participants with the mean age (67.4 \pm 6.2) that ranging from 60-99 years old, where, the mean age of (68.4 ± 6.2) and (66.7 ± 6.14) for male, females respectively. The proportion of males was slightly more than females (50.8% VS. 49.2%). Regarding the previous occupational history about 1/3 of them (34.3%) were employed predominantly males (84.1% vs. 15. 9%). The majority of females (87%) were housewives. While the current occupational history shows significant difference with nearly 1/3 of them (31.4%) were retired and

The most prevalent condition was the hypertension (67.8 %) among the twenty-four NCDs of concern, followed by diabetes (31.2 %), musculoskeletal disease (15.4 %), coronary heart diseases (15%) and cataract (12.7 %).





Table (1): Prevalence	of NCDs acc	ording to syst	em category by WHO:

Disease category *	Disease	No. of cases	Total no. of cases	% from total cases	Prevalence (n=423)
Cardiovascular	Hypertension CHD Stroke	287 63 21	371	48.0	87.7
metabolic	Diabetes	132		17.1	31.2
Respiratory	COPD Asthma	7 21	28	3.6	6.6
Musculoskeletal	Arthritis Osteoporosis	65 14	65 14	8.4 1.8	18.7
Sense organ	Cataract Blindness Deaf	54 3 2	59	7.6	13.9
Urological	Prostatitis BPH CKD Urinary stone	16 11 10 10	47	6.1	11.1
Endocrine	Hypothyroidism	21		2.7	5.0
Neurological	Dementia Epilepsy Parkinsonism Depression	3 1 4 1	9	1.2	2.1
Oral diseases	Oral diseases	10		1.3	2.4
Digestive system	Gall stone	6		0.8	1.4
Injuries	Injuries	7		0.9	1.7
Cancer	Cancer	4		0.5	0.9
Total		773		100.0	

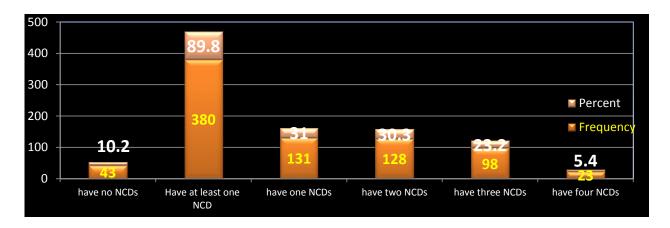


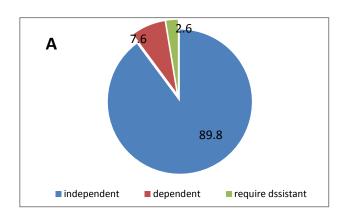
Figure 1: distribution of population according to their presence of NCD:

*(WHO, ICD10). Cardiovascular diseases were the most prevalent group (87.8%) followed by diabetes (31.2 %), musculoskeletal (15.4 %) and urinary system (11.2 %). As shown in table ⁽¹⁾.

Figure (1) shows the prevalence of NCDs among the studied population. Only 43 (10.2 %) individuals have no chronic disease, while 380 (89.8%) have at least one disease, nearly one third (30.3%) have two diseases, about one quarter (23.2%) have three diseases and only (5.4 %) have four diseases.



Figure (1): Prevalence of NCDs and co-morbidities among the studied population



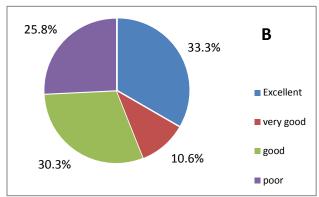


Figure (2) A- demonstrates that one third of the elderly (33.3%) described their general health subjectively as excellent and nearly similar proportion were good), while about one quarter of them (25.7%) gave an account of poor general health. Regarding the activities of daily living, figure (3) shows that the majority (89.8%) was independent and can do their daily activities by themselves. Those who cannot do at all (dependent) were (7.6%), while the remaining (2.6%) can do but required help from other people as shown in figure 2 B.Figure (2): Feeling of wellbeing and dependency in doing daily activities of elderly people.

Figure (3) show the geriatric review of systems (27). The most frequent geriatric problem (symptom) was vision problem in more than three quarters (77.8%) of studied population. The second frequent symptom (more than one third (36.4%) was the feeling sad or depressed. The next (31.7) was the hearing problem. History of at least one fall in the past year was seen in 30% of elderly in this study. Less than one quarter (22.9%) were complaining from memory problems. Trouble with urinary bladder and incontinence was (11.1%) and the least frequent complain (1.7%) was the trouble control of the bowel.

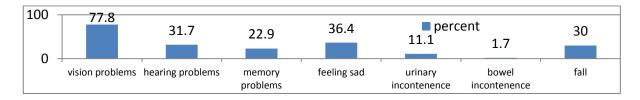


Figure (3): Geriatric review of systems and prominent geriatric problems.

There was significant statistical association between all studied variables and occurrence of NCDs, except the sex and previous occupation show no significant difference





Table (2): Association of NCDs with socio-demographic characters and other determinants.

Risk factor	Have no NCDs No. (%)	Have at least one NCDs No. (%)	X²,p-value
Age 60-74 years	42 (11.3%)	331 (88.7%)	
75-84 years	1 (2.5%)	39 (97.5%)	4.195
≥85	0 (0.0%)	10 (100.0%)	0.021
Sex			
Male	32 (10.7%)	192 (89.3%)	1.36
female	20 (9.6%)	188 (90.4%)	0.713
Previous occupation			
Employed	11 (7.6%)	134 (92.4%)	4.157
self Employed	15 (15.5%)	82 (84.5%)	0.125
House wife	17 (9.4%)	164 (90.6%)	
Current occupation retired	0 (6 90/)	124 (02 20/)	
retired	9 (6.8%) 1 (2.9%)	124 (93.2%) 33 (97.1%)	
self employed	16(18.8%)	69 (81.2%)	10.612
house wife	17 (9.9%)	154 (90.1%)	0.012
Socio-economic status	2. (5.55,10)	20 1 (5 0.2,0)	3,020
poor	3 (5.1%9)	56 (94.9%)	27.2453
middle	22 (7.4%)	276 (92.6%)	25.346 ^a
high	18 (10.2%)	48 (72.7%)	0.001
Education level			
illiterate	13 (6.2%)	197 (93.8%)	
primary	9 (8.7%)	94 (91.3%)	14.053
2ndary	16 (20.5%)	62 (79.5%)	0.004
Collage & above	5 (15.6%)	27 (84.4%)	
Marital status married	40 (12.1%)	290 (87.9%)	
ever single	0 (0.0%)	2 (100.0%)	
widow	3 (3.4%)	86 (96.6%)	6.334
divorce	0 (0.0%)	2 (100.0%)	0.005
Family history			
Yes	2 (1.9%)	106 (98.1%)	10.977
no	41 (13%)	274 (87%)	0.001
Ability to access medical care			
Able	37 (12.7%)	255 (87.3%)	6.483
unable	6 (4.6%)	125 (95.4%)	0.011
Body mass index	0 (0.0%)	4 (1000/)	
Underweight Normal	0 (0.0%) 17 (13.2%)	4 (100%) 112 (86.8%)	20.849
Overweight	23 (17.3%)	112 (80.8%)	0.001
Obese	3 (3.9%)	154 (98.1%)	0.001
Smoking	(,	()	
Yes	8(13.3%)	52 (86.7%)	0.768
No	35 (9.6%)	328 (90.4%)	0.381

Table (3) show the examination of studied risk factors associated with the occurrence of NCDs in this study through a binary logistic regression. This analysis showed a significant

association with BMI, socio-economic status and family history. While the non-significant variables (age, marital status, and current occupation, while four variables were excluded





(sex, previous occupation, education, and ability to access medical care).

Table (3): Study the association of risk factors with the occurrence of NCDs by Logistic regression analysis

Significance	Variable	β p-value	Expected	95%CI for expected (B)			
				(B)	Lower	Upper	
Significant	Socio-economic status	-1.126	0.001	0.324	0.171	0.614	
	BMI	0.675	0.002	1.963	1.290	2.989	
	Family history	-2.005	0.007	0.135	0.031	0.580	
Insignificant	Age	1.598	0.124	4.941	0.647	37.746	
	marital status	0.550	0.093	1.733	0.913	3.288	
	Current occupation	-0.244	0.089	0.783	0.591	1.038	
Excluded	Sex						
	Previous occupation						
	Education	Non-significant					
Ability to access medical				C			
	care						

Discussion

This cross sectional study that had been carried out in Al Nasiriya city over one-year period was aimed initially to assess the extent of NCDs among geriatric, that show the overall prevalence of chronic NCDs, estimated at 89% and only 11% have no chronic disease i.e. 89% of the population have at least one chronic illness. The prevalence of NCDs is linked to increasing age and the geriatric population are more prone to develop chronic diseases and it is expected to see a higher prevalence of NCDs among geriatric than the other age groups in addition to the development of multiple comorbidities that increase the suffering of patients and the cost for management (28)

Similar results was reported from other studies. The prevalence was estimated at 88.5% in Egypt (2015) (26), 87.7% in Brazil (2012) (29), in Mumbai (2015) (30), 87.7% in Bangladesh (2014) (31). 87% in Portugal (2015) (32) and more than 90% reported in the USA (33). Lower than this estimate was reported from other studies: 72% in Malaysia 2012 (34), 63% in India (G.K. MINI 2014) (35), 64.5% in Taiwan (2014) ⁽³⁶⁾, 58% in UK 2012) ⁽²⁸⁾, 51.8% in South Africa (2013) (37), and 38.5% in Southern China 2015 (38). This Difference could be due to the different design of epidemiological study, methodology, prevalence of common risk factors and criteria of sampling as well as the types and the number of diseases under study. This study was conducted in an urban area that





considers the main limitation in generalization of the result.

Co-morbidity is much more complex condition where the patient experienced two or more conditions that results in more complex management, different health outcome and extra cost and care ⁽³⁹⁾. Study by (Salive ME. in 2013) showed that the prevalence of multi-morbidity in the world population was estimated to be more than 60% and increases with age to reach more than 80% in people \geq 85 years old ⁽⁴⁰⁾. In this study, the proportion of geriatric patients with multi-morbidity was 59%. It may be associated with poor quality of life, decreased physical function, increase the number of medicines (poly-pharmacy) and need complex and costly guidelines for management (41). Further and urgent researches are needed to study the etiology, risk factors and their association with mortality and disability.

This study revealed a high prevalence of cardiovascular disorders in the elderly people of Al-Nasiriyah city (87.7%) including hypertension, heart and blood vessel diseases which were on the top among other types of NCDs. A similar result (89.2%) was reported from (Taskin et.al 2014) (42). A lower

prevalence (71.9%) was reported in USA ⁽⁴³⁾, but much lower figure (27.8%) was reported from G.K. NINI in 2014 (35) even they revealed that the CVDs were not at the top of NCDs. This difference could be due to differences in the prevalence of risk factors and socio-cultural determinants.

This high prevalence in CVDs was mainly due to hypertension (67.8%) which represented in 77% of total cardiovascular disorders in this study, which is similar to the results reported in Nigeria (67.1%) (44), lower than that in USA (70%) (45), (37.4%) in Egypt (26). and higher than that was reported from Kuwait (60.8%) (46).

Hypertension was on the top among the 24 chronic conditions in this study with no significant difference (p=0.658), the number of males with hypertension were slightly higher than females (51.6 % versus 48.4%) which is comparable to the study of (Saadon.A.A. in 2014) in the Nasiriya city ⁽⁴⁷⁾, furthermore, also similar results had been shown in same study. study regarding the proportion of unrecognized people with hypertension (7%) with male predominant which was consistent with results reported in USA ⁽⁴⁸⁾. The next in this group





(CVDs) is the coronary heart diseases with a prevalence 15% which was nearly similar to the study from UK 12.6% (28) but was lower than that reported from Kuwait 22.5% ⁽⁴⁶⁾. While stroke was representing 2.7% of total NCDs in this study with prevalence of 5% which was higher than that reported from UK 1-2% ⁽²⁸⁾ and lower than that from USA >9% ⁽⁴⁹⁾ and similar to results from South Africa 4% (37).

CVDs are on the top as a cause of death globally. Nevertheless, they can be preventable through addressing the behavioral risk factors, but in high risk people, early detection is essential (WHO 2016).

The 2nd prevalent type of chronic NCDs was diabetes with prevalence (31.2%) with no significant difference; females were slightly higher than males (51.5 % vs. 48.5%) among geriatric people in this study. Although Iraq is considered as one of Middle East countries that characterized by high prevalence of diabetes (50), this study revealed a lower prevalence rate of diabetes than that reported in Kuwait 50.6% for geriatric age group (46) and Kingdom of Saudi Arabia 50.4% (51). Nevertheless, it was higher than the prevalence reported from other studies: 27.4% in Tunisia (52), 25.9 in USA (53),

17% Egypt (26), 7.2% in South Africa ⁽³⁷⁾. One of the most important problems of diabetes is that many individuals remain undiagnosed until the development of complications or admission to hospital for other reasons and this may have attributed to laboratory errors, inability to access medical care, asymptomatic or minimal ignored symptoms. Studies showed that the prevalence of unrecognized diabetes 6-42% before presentation ⁽⁵⁴⁾. In this study, the proportion of patients with unrecognized diabetes was 7.5% with prevalence (2.4%) which was lower than that reported by (CDC - 2014) which was 27.8% ⁽⁵⁵⁾.

3rd prevalent The **NCDs** were musculoskeletal disorders with prevalence (18.3%) and significantly more common in female. These diseases are more common in elderly and constitute a major cause of pain and disability (56). Although it was a common problem and represented the 3rd prevalent chronic morbidity in this study, it was surprisingly much lower than that reported from many studies. 49.7% by CDC (57), 45.35 Egypt (26), (44.6% Bangladesh (38), 44.1% Nigeria (45), 30.2% India ⁽⁵⁸⁾. This difference may arise from the difference in the design of the study and the criteria of inclusion and exclusion and





definition of cases that included in the study were the only the documented cases that met the definition of chronic NCDs was reported.

Chronic respiratory diseases were the fourth prevalent group in the list chronic NCDs revealed by this study with prevalence (6. 7%). The main two conditions were the COPD and asthma. The later was more prevalent (5% vs. 1.7%). However, the prevalence of asthma in this study was similar to that reported in Uk 5% ⁽²⁸⁾, South Africa 4.9% (37) and in Egypt 5.6% (26) while the prevalence of COPD was lower than that estimated by CDC in United states 3.1-9.2% (59) and this difference may be due to the low prevalence rate (14%) of tobacco smoking among the individuals in the studied sample as compared to that in USA 19.5% (60). Both conditions were distributed differently with the gender, asthma was more common in female (71.4% vs. 26.6%) while COPD was predominantly in males (57% vs. 43%) and the smoking habits were significantly (p= 0.001) more in males than in females (82% vs. 12%) and by this argument can explain the difference with the recent studies of WHO that proposed the equal distribution of COPD in both sexes due to the recent increase in smoking habit among women (61).

More than three quarters (77.8%) of elderly in the sample were complaining of vision problems, but only 7% have a definite diagnosis of cataract making the prevalence of this condition (12.8%). With no significant difference among both genders, it was the most prevalent condition among all other diseases of sensory organs. It was higher than that reported from Egypt 10.6% (26) and similar to the results from India 12.9% (35) but lower than that from Australia 16% (62) and European countries 19.3% (63).

The importance of cataract in geriatric people, it is the leading cause of 51% of blindness globally (64). However, it can be preventable or at least to delay the onset of cataract through the intervention with common risk factors such as prolong use drugs like steroid and chlorpromazine, diabetes, smoking, and prolong exposure to sunlight (62). More studies and investigations are necessary to identify these risk factors and to deal with a proportion of older people complaining of vision problems. Unfortunately, similar problem regarding the hearing problems in the studied geriatric population, about one third 31.7% complaining from hearing problems.





Chronic urological conditions constitute
6.1% from total chronic NCDs in the sample
study with prevalence (11.1%) with similar
proportion 11.1% was complaining from

bladder.outlet.symptoms.However,chronic rostatitis in men were the most prominent urological condition in the elderly sample in the present study (3.8%) which was within the average worldwide prevalence 2.2-9.7% Followed by urinary stone with prevalence 2.4% which was lower than that reported from other studies in Iraq (66) but both studies showed that the urinary stone was significantly higher in males. As it is known that there is a chance of 50% recurrence of urinary stone for patient presented for the first time, further studies and investigations are required to identify the causes and risk factors particularly in males to prevent or at least to reduce the possibility of recurrence.

In this study, geriatric assessment showed more than one third 36.4% of the geriatric populations under study were complaining from mental illness symptoms related to depression and about one quarter 22.9% from memory problems. Surprisingly, only 0.5% of them were documented to have clinical depression with current treatment which

was lower than the average worldwide prevalence (4.7-16%) for depression in elderly people ⁽⁶⁷⁾. This is may be consistent with the studies reported from CDC 2015 which was stated that the depression is often misdiagnosed and undertreated. Meanwhile, older people often share similar belief of being natural events of advancing age and no need for treatment, but really it is a true medical condition and not part of ageing and highly treatable.

Falls in elderly people are the major contributor for fatal and nonfatal injuries worldwide. WHO studies showed that the global prevalence of fall in elderly was 28-35% annually ⁽⁶⁸⁾. The Present study revealed the prevalence of at least one fall in the past year was 30%. Although it was higher than that reported from Egypt 5.1% in 2015 (26) but consistent with that from WHO. It is so important issue with significant impact on the elderly life. It was estimated to be the cause for 40% deaths related injuries (68). Meanwhile, it can be preventable, causes and risk factors are easily identified such as muscle weakness. Polypharmacy. Impaired vision, poor lightening, diminishes sensation in foot and alcohol.





Less than (5year) prevalence of cancer in the studied population was estimated to 0.9%. A similar result reported from India 0.7% (35), Kosovo 1.6% ⁽⁶⁹⁾ and lowers than that from Egypt 2.8% (26) and UK 3% (28).

By performing a logistic analysis, the significant association with the current occupation, education and ability to access medical care was disappeared; probably they were confounded by other variables such as, the BMI, socio-economic status or family history which showed a significant association with the occurrence of NCDs

Conclusion:

High prevalence of chronic NCDs and other geriatric problems that, intern, surely have significant impact on the patients themselves, their families and on the health care systems. The most prevalent conditions were the cardiovascular diseases, diabetes, musculoskeletal, cataract and chronic urological diseases.

Hypertension and diabetes were on the top and they are together with increasing prevalence of obesity and smoking are the leading pathway toward the more serious

conditions like CHD which are also highly prevalent in this area.

This study also revealed that there was a substantial proportion of patients with unrecognized hypertension and diabetes and probably other mental illnesses that remain unrecognized.

Recommendations:

Activate the geriatric health care by

provision the PHCs or at least in every hospital
with a geriatric clinic with well-trained doctors in
the field of geriatrics and take the responsibility for:

- A. Regular checks up to ensure early detection of chronic conditions.
- **B.** Provision the geriatric health need with easy accessibility.
- **C.** Public health education to change the lifestyle behaviors.





REFERENCES

- **1-**WHO. Non-communicable diseases.2015. [Internet]. Available from www.who.int/mediacentre (accessed 17 February 2016).
- **2-**United States department of health and human services. [Internet]. Non-communicable diseases. Available from: www.globalhealth.gov (accessed 18 February 2016).
- **3-**Chronic diseases. My aged care. [Internet]. Myagedcare.gov.au. 2015 [cited 7 May 2016]. Available from: http://www.myagedcare.gov.au.pdf.
- **4-**Non-communicable diseases: current status of major modifiable risk factors in Korea. Pub Med NCBI [Internet]. Ncbi.nlm.nih.gov. 2013 [cited 25 May 2016]. Available from: http://www.ncbi.nlm.nih.gov/pubmed/23946874.
- 5-Non-communicable Diseases (NCDs): Central to the Post -- 2015 Development Framework [Internet]. The NCD Alliance. 2012 [cited 10 June 2016]. Available from: http://www.idf.org/sites/default/files/2012 pdf.
- **6-**Overview of non-communicable Diseases and related risk factors [Internet]. CDC. 2016 [cited 9 May 2016]. Available from: http://www.cdc.gov/.../new.../overview-of-ncds.
- **7-**Non-communicable Disease unit fact sheet [Internet]. 2016 [cited 6 February 2016]. Available from: www.cdc.gov/globalhealth/pdf/noncommunicable-disease-unit-fact-sheet.pdf.
- **8-**Nurses leading the fight against chronic diseases [Internet]. 2016[cited10 June 2016] Available from: Awww.nursinglibrary.org/vhl/bitstream/10755/602636/1/NCD L Joseph.pdf.
- 9-Pawelec G, Goldeck D, Derhovanessian E. Inflammation, ageing and chronic disease. Curr Opin Immunol. 2014/04/26 ed2014. p. 23-8.
- **10-**Brunet A, Berger SL. Epigenetics of aging and aging-related disease. J Gerontol a Biol Sci Med Sci. 2014;69 Suppl 1: S17-20. Epub 2014/05/17.
- 11- Healthy Aging-fact sheath [Internet]. 2014 [cited 11 June 2016]. Available from: www.ncoa.org/wp-content/uploads/FactSheet_HealthyAging.pdf.
- **12-** Non-Communicable Diseases Policy [Internet]. 2016 [cited 11 June 2016]. Available-from:www.amsa.org.au/wp-content/uploads/2015/04/6-NCD-.pdf.
- 13- CDC- global non-communicable diseases (NCDs). Division of Global Health Protection, Global Health, CDC [Internet]. Cdc.gov. 2016 [cited 21 May-2016]. Available-from: http://www.cdc.gov/globalhealth/healthprotection/ncd/
- **14-** Alwan The Global Response to Address CVDs and other NCDs. [online] www.nationalacademies.org. (n.d.).
- Available.at:https://www.nationalacademies.org/hmd/~/media/Files/Activity%20Files/Global/PrevGlobalCardioDisease/Alwan.pdf [Accessed 24 Aug. 2016].
- **15-**Global epidemiology of chronic diseases: The Epidemiological Transition". 2012 cited 20 Aug 2016. [Internet]. Available from: samples.jbpub.com/9781449653286/Chapter1.pdf.





- 16- The develoment and experience of epidemiological transition theory over four decades: a systematic review. [Internet].2014[cited.11. June.2016].
- $A vailable. from: www.diva.portal.org/smash/get/diva 2:\ 734056/FULLTEXT 01.pdf.$
- 17-Non-communicable diseases and implications for medical practice in Australia: a framework for analysis [Internet]. MJA.2014. [cited.11. June.2016]. Available.from:www.mja.com.au/system/files/issues/201_01/mcn00161.pdf.
- **18-**The national strategy for prevention and control of Non-communicable diseases. Republic of Iraq. Ministry of Health. [Internet]. 2015 [cited 20 February 2016]. Available from: http://apps.unep.org.
- 19-Veteran DL, Foebel AD, Marengoni A, Brandi V, Collamati A, Heckman GA, et al. Chronic diseases and geriatric syndromes: The different weight of comorbidity. Eur J Intern Med. 2016; 27:62-7. Epub 2015/12/09.
- **20-**Welsh TJ, Gordon AL, Gladman JR. Comprehensive geriatric assessment—a guide for the non-specialist. Int J Clin Pract. 2014;68(3):290-3.
- **21-**Walker B, Colledge N, Ralston S, Penman I. Davidson's principles and practice of medicine **21**th edition. China. Churchill Livingston Elsevier.
- **22-**Philip D. Sloane et al. Essentials of family medicine. Philadelphia: Lippincott William &Wilkins six edition 2012.
- 23-Ministry of planning, Iraq/central statistic organization.
- **24-**Thi-qar central statistic organization.
- 25-Sampling method, size and calculation [Internet]. Scribd. 2011 [cited 18 March 2016].
- **26-**Study of morbidity pattern among geriatric population in Fayoum ... governorate [Internet]. Dx.doi.org. 2015 [cited 18 March 2016]. Available from: http://www.dx.doi.org/10.7537/marsjas110415.
- 27-Rakel, Textbook of family medicine. 8th ed. china: Elsevier; 2011.
- 28-Long term conditions compendium of Information- Third Edition [Internet]. 2012 [cited 25 May 2016].

 $A vailable. from: https://www.gov.uk/government/uploads/system/uploads/attachment_data/file/2165-28/dh_134486.pdf.$

- **29-**Oliveira. [Internet]. Revista.ufpe.br.2012. [cited30.June.2016]. Available.from:http://www.revista.ufpe.br/revistaenfermagem/index.php/revista/article/view/3 205.
- **30-**Shilpa Sahukaiah V. An epidemiological study of prevalence of morbidity patterns among geriatric age group in an urban slum of Mumbai. International Journal of Medical Science and Public Health [Internet]. 2015 [cited 30 June 2016]. 4(7):883-887. Available from: http://www.scopemed.org/?jft=67&ft=67-1421133850.
- **31-**Taskin, T., Biswan, Siddiquee, A., Islam, and Alam, a (2014). Chronic non-communicable diseases among





the.elderly.in.Bangladesh.old.age.homes.[Online]Research.Gate.Available.from:http://www.rese
archgate.net/publication/277442141 Chronic Non-

- <u>communicable_</u> Diseases_among_the_Elderly_in_Bangladesh_Old_Age_Homes [Accessed 30 Jun. 2016].
- **32-** Prazeres F, Santiago L. Prevalence of mutimorbidity in the adult population attending primary care in Portugal: a cross-sectional study. BMJ Open 2015; 5: e009287. Doi: 10.1136/bmjopen-2015-009287.
- **33-** Healthy aging & non-communicable Diseases [Internet]. 2012 [cited 30 June 2016]. Available from: www.paho.org.
- **34-** Sivasapu, S., Kumar, S. and Kakeata, L. (2012). Morbidity pattern of lifestyle associated non-communicable diseases among greying Malaysian in primary care. [Online] Available at: http://www.crc.gov.pdf [Accessed 29 Jun. 2016].
- **35-** G.K. MINI Pattern and correlates of chronic non-communicable diseases among older adults in selected states of India. (2014). [online] Available at: http://countryoffice.unfpa.org/india/drive/WP-III.pdf [Accessed 29 Jun. 2016].
- **36-** Fu S, Huang N, Chou Y. Trends in the prevalence of multiple chronic conditions in Taiwan from 2000 to 2010: A population-based study. Preventing chronic disease. 2014; 11.
- **37-** Nancy Phaswana -Mafuya et.al (2013) Self-reported prevalence of chronic non-communicable diseases and associated factors among older adults in South Africa.glabalhealthaction.net 2016 [internet]. Available at: www.globalhealthaction.net. Pdf
- **38-** Xiang Huang et.al: (2015). The Association between physical activity, mental status, and social and family support with five major non-communicable chronic diseases among elderly people: A cross-sectional study of a rural population in Southern China. [Online] Available at: http://www.mdpi.com/1660-4601/12/10/13209/pdf [Accessed 29 Jun. 2016].
- **39** 39. Valderas JM, Star field B, Sibbald B, Salisbury C, Roland M. Defining Co-morbidity: Implications for understanding health and health services. Annals of family medicine. 2009; 7(4):357-363. doi:10.1370/afm.983.
- **40-** Salive ME. Mutimorbidity in older adults. PubMed NCBI [Internet]. Ncbi.nlm.nih.gov. 2013 [cited 1 July 2016]. Available from: http://www.ncbi.nlm.nih.gov/pubmed/23372025.
- **41-** The impact of mutimorbidity on adult physical and mental health in low- and middle-income countries: what does the study on global ageing and adult health (SAGE) reveal [Internet]. 2015 [cited 1 July 2016]. Available from: http://www.pinniped.net/arokiasamy2015bmcmedicine.pdf.
- **42-**Taskin, T., Biswan, Siddiquee, A., Islam, and Alam, A (2014). Chronic non-communicable diseases among the elderly in Bangladesh old age homes. [Online] Research Gate. Available from: Communicable_Diseases_among_the_Elderly_in_Bangladesh_Old_Age_Homes [Accessed 30 Jun. 2016].
- **43-** American heart association, 2015. Older Americans &cardiovascular diseases. Statistical fact sheet [internet]. Available from: https://www.heart.org.pdf [Accessed 29 Jun. 2016].



- **44-**Uche Pascal Iloh, G. (2013). Burden of non-communicable diseases among geriatric Nigerians in a rural hospital.in.resource. constrain.ed. setting.of. Eastern.Nigeria. [Online]Available.at:http://article.sciencepublishinggroup.com/pdf/10.11648.j.sjph.20130103.16. pdf [Accessed 29 Jun. 2016].
- **45-** Cdc.gov. (2016). Fast Stats. [Online] Available at: http://www.cdc.gov/nchs/fastats/older-american-health.htm [Accessed 2 Jul. 2016].
- **46-** Nasra M. Shah a Jaafar Behbehani a Makhdoom A. Shah. (2009). Prevalence and correlates of major chronic illnesses among older Kuwaiti nationals in two governorates. [Online] Available at: http://www.karger.com/Article/Pdf/273069 [Accessed 30 Jun. 2016].
- **47-** Al-Ghuzi, A. and Al-Asadi, J. (2014). Prevalence and socio-demographic determinants of hypertension in Thi-Qar governorate: A Household survey. American Journal of advanced drug delivery, [online] 2(6), pp.802-815. Available at: http:/ojad.com. [Accessed 1 Jul. 2016].
- **48-**Cheryl D et al, (2010). Hypertension, high serum total cholesterol, and diabetes: Racial and ethnic prevalence differences in U.S. Adults, 1999–2006. [Online] Available at: https://www.cdc.gov/nchs/data/databriefs/db36.pdf [Accessed 2 Jul. 2016].
- **49-** American heart association, 2015. Older Americans & Cardiovascular diseases. Statistical fact sheet [internet]. Available from: https://www.heart.org.pdf [Accessed 29 Jun. 2016].
- **50-** Sherif S, Sumpio BE. Economic development and diabetes prevalence in MENA countries: Egypt and Saudi Arabia comparison. World Journal of diabetes. 2015; 6(2):304-311. doi:10.4239/wjd. v6. i2.304.
- **51-** Ministry of health Saudi Arabia. (2015). diabetes health day. [Online] Available at: http://www.moh.gov.sa/en/HealthAwareness/healthDay/2015/Pages/HealthDay-2015-11-14.aspx [Accessed 2 Jul. 2016].
- **52-** Hammami, S., Mehri, S., Hajem, S., Koubaa, N., Souid, H. and Hammami, M. (2012). Prevalence of diabetes mellitus among non-institutionalized elderly in Monastir City. BMC Endocrine Disorders, 12(1), p.15.
- **53-** American Diabetes Association. (2016). Statistics about diabetes. [Online] Available at: http://www.diabetes.org/diabetes-basics/statistics/ [Accessed 2 Jul. 2016].
- **54-** Gray CS, et al. Prevalence and prediction of unrecognized diabetes mellitus and impaired glucose tolerance following. acute. stroke. -PubMed-NCBI. [Online]Ncbi.nlm.nih.gov.Available.at:http://www.ncbi.nlm.nih.gov/pubmed/14695867 [Accessed 3 Jul. 2016].
- **55-** Centers for disease control and prevention. National diabetes statistics report: Estimates of diabetes and its burden in the United States, 2014. Atlanta, GA: US Department of Health and Human Services; 2014.
- **56-** WHO, (2010). Burden.of. major. musculoskeletal. conditions. [Online]Available.at:http://www.who.int/bulletin/volumes/81/9/Woolf.pdf [Accessed 4 Jul. 2016].





- **57-** Cdc.gov. (2016). Arthritis-related statistics. Data and statistics | Arthritis | CDC. [Online] Available at: http://www.cdc.gov/arthritis/data_statistics/arthritis-related-stats.htm [Accessed 4 Jul. 2016].
- **58-** Shraddha, Prashantha, Prakash Study on m morbidity pattern among elderly in urban population of Mysore, Karnataka, India. [Online] Available at: http://www.ijmbr.com/reviewed/1.3.9.pd [Accessed 3 Jul. 2016].
- **59-** Cdc.gov. (2016). CDC Data and Statistics Chronic Obstructive Pulmonary Disease (COPD). [Online] Available at: http://www.cdc.gov/copd/data.htm [Accessed 4 Jul. 2016].
- **60-** Who.int. (2016). WHO. Burden of COPD. [Online] Available at: http://www.who.int/respiratory/copd/burden/en/ [Accessed 4 Jul. 2016].
- **61-** Gamapserver.who.int. (2016). WHO World Health Organization. [Online] Available at: http://gamapserver.who.int/gho/interactive_charts/tobacco/use/atlas.html [Accessed 4 Jul. 2016].
- **62-** Aihw.gov.au. (2005). Vision problems among older Australians. [Online] Available at: http://www.aihw.gov.au/WorkArea/DownloadAsset.aspx?id=6442453390 [Accessed 5 Jul. 2016].
- 63- Prokofyeva, E., Wegener, A. and Zrenner, E. (2013). Cataract prevalence and prevention in Europe: a literature review. [Online] Available at: http://onlinelibrary.wiley.com/doi/10.1111/j.1755-3768.2012.02444.x/pdf [Accessed 5 Jul. 2016].
 64- WHO,Who.int. (2016). Priority.eye.diseases.

[Online]Available.at:http://www.who.int/blindness/causes/priority/en/index1.html [Accessed 5 Jul. 2016]

- **65-** Krieger, John N. et al. "Epidemiology of prostatitis." International journal of antimicrobial agents 31. Suppl 1 (2008): S85–S90. PMC. Web. 5 July 2016.
- **66-** D.S. Qaader, S.Y. Yousif1 and L.K. Mahdi, (2006). Prevalence and etiology of urinary stones in hospitalized patients in Baghdad. [Online] Available at: http://www.emro.who.int/emhj/1206/12 6 2006 853 861.pdf [Accessed 5 Jul. 2016].
- **67-** Barua, Ankur et al. "Prevalence of depressive disorders in the elderly." Annals of Saudi Medicine 31.6 (2011): 620–624. PMC. Web. 6 July 2016.
- **68-** WHO, (2007). WHO Global report on falls Prevention in older age. [Online] Available at: http://www.who.int/ageing/publications/Falls prevention7March.pdf [Accessed 6 Jul. 2016].
- **69-** Jerliu N, Toçi E, Burazeri G, Ramadani N, Brand H. Prevalence and socioeconomic correlates of chronic morbidity among elderly people in Kosovo: a population-based survey. BMC Geriatric. 2013; 13(1):22.



الخلاصة:

دراسة مدى انتشار الأمراض المزمنة غير المعدية بين الناس المسنين في مدينة الناصرية وتقييم الوضع الصحي العام لهم وتقييم خدمات الرعاية الصحية المقدمة لهذه الفئة من السكان.

المواد والأساليب: دراسة مقطعية وصفية وتحليلية من خلال اجراء المسح السكاني للعوائل في بعض الاحياء السكنية. وقد أجريت هذه الدراسة في منطقة حضرية جغرافيا من مدينة الناصرية التي تبعد عن العاصمة بغداد ٣٦٠ كم جنوبا. تمت الدراسة خلال فترة امتدت لأكثر من سنة، (من ١ ايلول ٢٠١٥ إلى نهاية ايلول ٢٠١٠. تم جمع البيانات من عينة تمثيلية من ٢٠١ من الاشخاص اللذين تتراوح أعمارهم ٢٠ سنة فما فوق ومن خلال أخذ عينات متعددة المراحل(عنقودية).

النتائج: كان معدل انتشار الأمراض غير المعدية المزمنة بمعدل شيوع ٨٩٪ بين الأشخاص المسنين. الامراض الاكثر شيوعا بين المسنين كان في مقدمتها الحالات الخمسة التالية: ارتفاع ضغط الدم (٢٧٪)، ومرض السكري (٣١.٢%)، وأمراض العضلات والعظام (١٠٠١٪)، وأمراض القلب (١٠١١٪)، وإعتام عدسة العين السكري (٣١.٢٠٪). وأمراض العضلات والعظام (١٠٠٠٪)، وأمراض القلب (١١٠١٪)، وإعتام عدسة العين المراد (٣١٠٠٪)، وكان معدل انتشار وجود مرضين او أكثر في آن واحد (سلمان الشيخوخة الرئيسية: مشاكل في الرؤية (٧٧٠٪)، والشعور بالحزن أو الاكتئاب (٣٦٠٤٪)، والسمع (١٠٠٠٪)، والسقوط (٣٠٠٪)، مشاكل في الذاكرة (٢٠٠٠٪)، والأعراض البولية (١١٠١٪)

اثبتت هذه الدراسة (الخلاصة) ان معدل انتشار الأمراض غير المعدية المزمنة في مدينة الناصرية كانت مرتفعة ومثيرة للقلق وخاصة أمراض القلب والأوعية الدموية والتي تحتاج إلى الجهود الفعلية والتركيز في مجال الوقاية وكذلك تحسين وتعزيز نظام الرعاية الصحية خاصة في مجال الرعاية الصحية لكبار السن للحد من الإصابة بالأمراض المزمنة ومضاعفاتها وأثرها السلبي على الحياة والتطور الاقتصادي.